
ON-LRD-209SP

Line Voltage OS-NET Sensor



Flexibility • Functionality • Simplicity





OVERVIEW

The ON-LRD-209SP is a low profile OS-NET Sensor (ONS) packed with multiple control functionalities including occupancy/vacancy sensing, daylight harvesting, bi-level StepDIM or continuous SmartDIM, and wireless mesh networking capability for top-notch intelligent lighting control.

Being a member of Mini ONS, this passive infrared (PIR) sensor not only automatically controls the connected lighting as per scheme programmed by detecting the presence of occupant and the ambient light level, but also operates as a node of mesh network to broadcast the wireless command for group lighting control. All network setup, grouping and control settings; including sensing control scheme, delay time, ambient light level threshold, ramp up/fade down speed, sensitivity, burn-in duration...etc. can be easily and intuitively configured via a 2-way handheld remote programmer from the floor.

This batten mount sensor can be integrated with general luminaires through a 1/2" knockout hole. A low profile flat lens provides excellent occupancy sensing capability within its coverage of 2X mounting height. With ON-LRD-209SP, you can easily achieve code-compliant, energy efficient smart lighting control through a wireless sensor mesh network effortlessly deployed while installing the OS-NET enabled luminaires in commercial

FEATURES

- Omni-directional digital quad element PIR sensor
- Line voltage operation with wireless connectivity
- Multiple sensing control schemes programmable
- 2-way IR remote programming tool for all settings
- Single device can be member of multiple groups
- Hybrid switching protects from high inrush current
- SmartDIM or multi-level high/low StepDIM control
- Ideal for batten linear or IP-65 weatherproof fixtures

APPLICATION

✓ Smart Lighting Controls with0-10V SmartDIM or Bi-level StepDIM

The ON-LRD-209SP can be externally mounted with variety types of commercial luminaires through 1/2" knockout hole, and provide multi-scheme occupancy/vacancy/daylight sensing controls to the connected lighting with on/off switching, multi-level or continuous dimming, while also activates the associated lighting groups via OS-NET wireless communication.







ON-LRD-209SP

Line Voltage OS-NET Sensor



SENSING CONTROL SCHEMES

The ON-LRD-209SP can be programmed to control the connected lighting in one of the following schemes, while also transmits wireless command for lighting group activation control through mesh network. For more details of specific control, please visit www.irtec.com or contact an IR-TEC team member directly.

Mode	Status	Day*	Night*	Remarks
ON/OFF	Vacant	OFF	OFF	For non-dimmable lighting 1ALS enabled
	Occupied	ON/OFF1	ON	
oso	Vacant	LD	LD	LD : Low Dim, HD : High Dim SD : SmartDIM
	Occupied	SD/HD	SD/HD	
OSLA	Vacant	OFF	LD	Automatic low dim during vacant nighttime
	Occupied	SD/OFF	SD/HD	
OSLATO	Vacant	OFF	LD-OFF	Low dim during Time Off (TO) delay
	Occupied	SD/OFF	SD/HD	
DSVM	Vacant	OFF	HD-LD	Dusk - Virtual midnight : High Dim Virtual midnight - Dawn : Low Dim
	Occupied	OFF	HD-LD	
DSC	Vacant	OFF	SD/HD	Occupancy sensing is disabled, Daylight sensing control only
	Occupied	OFF	SD/HD	
VSC	Vacant	OFF	OFF	Press OS-NET Button to turn on the light, automatic shut-off
	Occupied	Manual	Manual	
OSB	Vacant	OFF	OFF/LD ²	² As background lighting before the entire group area is vacant
	Occupied	OFF	SD/HD	
OFF	Vacant	OFF	OFF	Occupancy sensing enabled, but the light stays off all the time
	Occupied	OFF	OFF	

^{*}Day/Night: While ambient light level is higher/lower than the threshold set

ON/OFF: On-Off Switching OSO: Occupancy Sensing Only

OSLA: Occupancy Sensing at Low Ambient

OSLATO: Occupancy Sensing at Low Ambient with Time-Off

DSVM: Daylight Sensing with Virtual Midnight DSC: Daylight Sensing Control

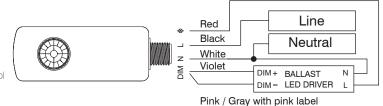
VSC: Vacancy Sensing Control

OSB: Occupancy Sensing with Background **OFF**: Light off all the time

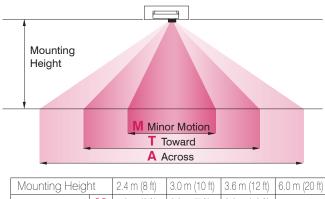
SPECIFICATIONS

Power supply	120/230/277VAC, 50/60Hz		
Maximum load	Ballast Electronic (LED)-500VA		
Infrared sensor	Digital quad-element pyroelectric sensor		
Dim control	0-10V, ±5%, isolated, max 25mA		
HIC protection	Max. 80A for 16.7msec.		
Wireless protocol	Modified Zigbee Light Link (ZLL)		
Radio frequency	2405~2480MHz		
Number of channel	16ch		
Radio range	16 ft (5 m) @ indoor only		
Detectable speed	0.5~10 ft./sec. (0.15 ~ 3 m/sec.)		
Mounting height	8~20 ft (2.4~6 m)		
Remote range	Typ. 33 ft (10 m), indoor with no backlight		
Op. humidity	Max. 95% RH		
Op. temperature	-40°F~158°F (-40°C~70°C)		
Dimensions	5.51"x1.89"x1.50" (140x48x40mm)		

WIRING DIAGRAM



DETECTION PATTERN



Mounting Height 2.4 m (8 ft) 3.0 m (10 ft) 3.6 m (12 ft) 6.0 m (20 ft) Coverage Diameter M 1.0 m (3 ft) 2.0 m (7 ft) 3.0 m (10 ft) - T 3.0 m (10 ft) 4.0 m (13 ft) 5.0 m (16 ft) 6.0 m (20 ft) A 5.0 m (16 ft) 6.0 m (20 ft) 7.0 m (23 ft) 9.0 m (30 ft)

DIMENSIONS

