TRANS

BOA-517 series

Low Voltage Bi-Level Occupancy Sensor

INSTALLATION INSTRUCTIONS





w/Lens A/B/C

w/Lens D





w/Lens F

w/Lens G

*More lens options are available for this sensor. Please refer to the Lens Datasheet for more details.

A WARNING & CAUTION

- Do NOT touch the square window of infrared sensor under the lens assembly.
- Suitable wiring range 16-20 AWG solid copper wire only.
- Open Type Photoelectric Switches.

OVERVIEW

The BOA-517 series member of the TRANS family is a low voltage passive infrared occupancy sensor designed to provide bi-level occupancy based lighting control. Depending on the ambient light level setting, this sensor will generate an output for bi-level control according to the occupancy status and ambient light level change.

This PIR occupancy sensor employs a cutting edge guad element pyroelectric infrared sensor to provide omni-directional sensing capability of occupant's presence and motion. An advanced digital ambient light sensor is integrated to provide smart ambient light level sensing for bi-level or daylight harvesting control. The Accu-Set digital potentiometer makes ambient light level and delay time settings easier, faster and more accurate than conventional analog potentiometers.

When ambient light level is lower than the set value, the sensor will provide a 3V control voltage for low dim lighting output. Once the sensor detects an occupant's presence, the sensor will activate the output and the control voltage will rise to 10V for full lighting output before the delay time elapsed.

Like all sensors in the TRANS family, the BOA-517 series is available with various mounting options and interchangeable lenses. This feature provides a second-to-none design and installation flexibility. The sensor is designed to operate in the coldest of environments, down to -40°C/°F.

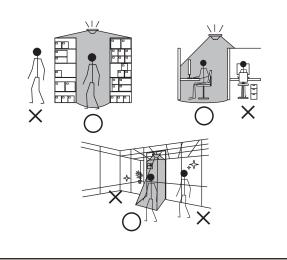
A AVERTISSEMENT & PRUDENCE

- Ne PAS toucher la fenêtre carrée de capteur infrarouge sous l'ensemble de l'objectif.
- Convient gamme de câblage 16-20 AWG en cuivre massif seulement.
- Ouvrir Type commutateurs optoélectroniques.

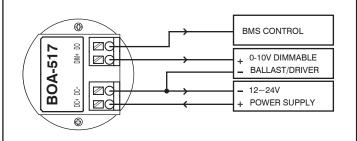
P/N: 058-51701-004 Printed in Taiwan www.irtec.com This product may be covered by one or more U.S. patents or patent applications. Please visit www.irtec.com for more information.

INSTALLATION NOTES

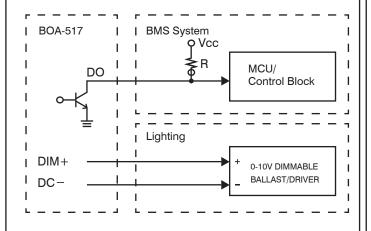
- 1. The sensor is more sensitive to the movement "crossing" the detection zones than "toward" or "away" the sensor. To obtain better sensitivity, avoid placing the sensor in line with occupant path, if possible.
- 2. The closer the movement is to the sensor, the more sensitive the sensor is. The higher the sensor is installed, the larger movement is required to be detected.
- 3. Ensure to place the sensor at least at 1.5m (5 ft.) away from air supply ducts as rapid air flow may cause false activations.
- 4. The sensor cannot "see" the movements behind obstacles, such as furniture, shelf, glass or partitions. As a general rule, each occupant should be able to clearly view the sensor unit.
- 5. For open office areas with partition which could block the sensor view to occupant movements, it is best to place the sensors over the intersection of multiple workstations. For large areas of open office or space, place multiple sensors so that there is overlap coverage with each adjacent sensor.



WIRING DIAGRAM



CONTROL APPLICATION

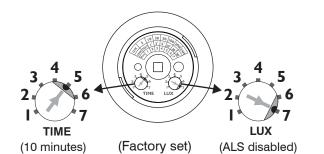


TESTING

Sensor Range Test

- 1. For convenience of range test, you may set the delay time to the shortest.
- 2. Walk within the desired range* at normal speed from various directions. The load (light, HVAC or others) connected will be switched ON as delay time set whenever sensor detects the presence or movement of occupant.
- 3. The LED indicator behind the lens assembly will blink to indicate sensor detection as well.
- * Depending on the lens type ordered and mounting height, the sensor could have different sensing coverage as instructed on the LENS DATASHEET attached.

SENSOR SETTINGS



POS.	1	2	3	4	5	6	7
ТІМЕ	Т	1'	3'	5'	10'	20'	30'
LUX	5	10	30	50	100	200	24H
Factory							ry Set

TIME - Delay Time

The BOA-517 series features 7 different delay times selectable via Accu-Set digital potentiometer. Select the desired delay time and point the dot mark toward the respective position, sensor output will remain active when it detects occupant's movement until the selected delay timeelapsed.

LUX – Ambient Light

The BOA-517 series features 7 different ambient light levels selectable via Accu-Set digital potentiometer, which can be set in the same way as TIME setting. The sensor will inhibit its output if ambient light is higher than set level.

SPECIFICATIONS

Power supply	12~24VDC			
Current drain	8mA @24VDC, idle			
Sensor output	DO: Low @night & occupied			
Sensor Supar	DIM: 0-3-10VDC, max. 5mA			
Infrared sensor	Omni-directional quad element pyroelectric			
Detectable speed	0.15~3m/sec. (0.5~10 ft./sec.)			
Mounting height	Subject to the lens type applied			
Detection range	Subject to the lens applied and height			
ALS sensor	Digital, color temperature compensation			
Delay time	T/1'/3'/5'/10'/20'/30', T=10Sec. for testing			
Op. humidity	Max. 95% RH			
Op. temperature	-40°C~55°C (-40°F~131°F)			
Dimensions	Ø60 x H37mm (Ø2.36"x H1.45")			

WARRANTY

IR-TEC International Ltd. warranties this product to be free of defects in materials or workmanship for a period of five years from date of shipment. There are no obligations or liabilities on the part of IR-TEC International Ltd. for consequential damages arising out or in connection with the use or performance of this product or other indirect damages with respect to loss of property, revenue, or profit, or cost of removal, installation or reinstallation.

