



OVERVIEW

IR-TEC's LC-366 is a Passive Infrared SenSwitch designed to be built-in an OEM product, such as lighting fixture or bathroom ventilation fan. The sensor provides automatic operation control by detecting human motion within its detection range. It employs a dual element pyroelectric infrared sensor and an advanced electronics circuit to provide many outstanding features for diverse control of OEM applications.

- Available for resistive/inductive load control
- Up to 5m. diameter detection range
- 50% detection range cover provided
- Adjustable light hold-ON delay time
- Adjustable light switching LUX level
- Over loading fuse protection built-in
- Horizontal/vertical mounting availability

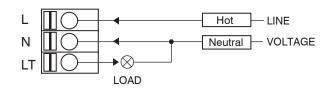
APPLICATION

The LC-366 Passive Infrared SenSwitch is ideal to control the devices that require automatic control for human presence. Typical applications includes:

- Ceiling/wall mount light fixture
- Bathroom/toilet ventilation fan
- Indoor air quality filter

Note: A 23mm diameter opening is required on the enclosure for sensor detection.

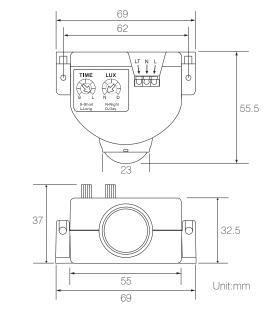
CONNECTIONS



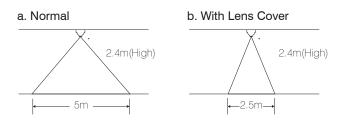
WIRING NOTES

- Wire specification: AWG 16~20.
- The wires should be solid or tinned strand.
- Proper strip length: 7.0~8.5mm.

DIMENSIONS

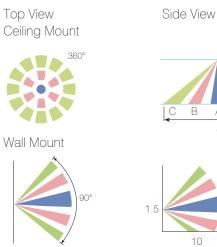


DETECTION RANGE

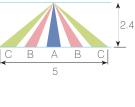




DETECTION PATTERN









SPECIFICATIONS

Rated power voltage	277VAC, 50/60Hz
Power consumption	<90mA, @ 110V, no load
Load capacity	1A max.
Mounting height	2.2~2.4m typical, 3m max.
Warm up time	Approx. 60 sec.
Detection speed	0.3~2.5m/sec. (0.98~8.2 ft./sec)
Detection range	Ceiling: 5m dia. @ 2.4m
	Wall: 10m, 90° 1.5~1.8m
Photocell sensor range	Approx. 1~2000 lux
Light-ON delay time	Approx. 5 sec.~10 min.
Operating temperature	-10°C~65°C (14°F~149°F)
Operating humidity	20%~ 90% RH
Storage condition	-20°C~75°C (4°F~167°F), 95% RH max.
Dimensions	69 x 55 x 32 mm (2.72"x 2.19"x1.28")

Above specifications are subject to change without prior notice.